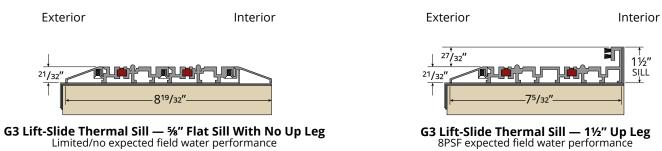
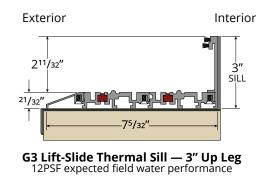
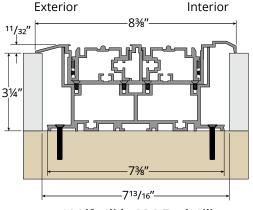
## SI8000 G3 Lift-Slide Doors – Water Performance



G3 Lift-Slide Thermal Sill — 1½" Up Leg 8PSF expected field water performance





G3 Lift-Slide ADA Tank Sill 12PSF expected field water performance Can use exterior weep flaps or drain tubes ADA compliant